

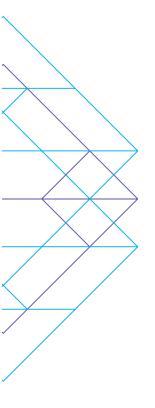
Q2 2025

Go Small or Go Home

The Case for International and Emerging Small Cap Stocks

Executive Summary

Amid a market environment marked by significant concentration and elevated valuations within the major U.S. large cap indices, many investors are seeking to diversify their exposures. This article explores why small caps, especially in the international and emerging regions, present a compelling investment opportunity driven by the potential for higher expected market returns, attractive earnings growth, strong diversification benefits, and rich alpha opportunities.



Chris Doheny *Managing Director*

Charles Fattouche
Managing Director

Peihan Zhao

Associate

Contents

Introduction	3
The Beta Opportunity	4
The Alpha Opportunity	6 7
Concluding Thoughts	
Disclosures	8

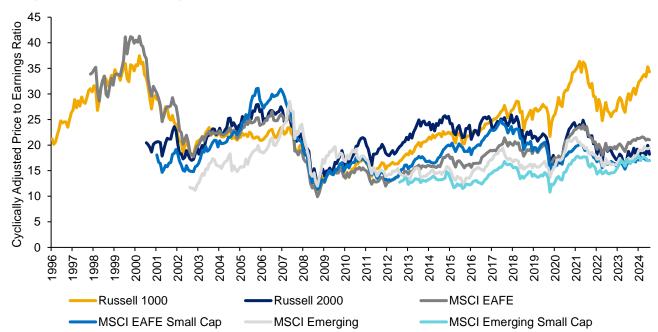
Introduction

Amid a market environment characterized by significant concentration and elevated valuations within the U.S. large cap universe (Exhibit 1), many investors are seeking to diversify their exposures. Questions around continued U.S. exceptionalism, driven by recent policy changes, further underscore the need for diversification. While we are big believers in allocating to alternatives to diversify overall equity exposure, it is equally important to consider diversification within an equity allocation. There are two

primary ways to achieve this: across geographies and across market cap segments. While international diversification is sensible and 2025 appears to indicate a shift away from the U.S. market¹, we believe there is an overlooked opportunity in diversifying across the market cap spectrum as well. Specifically, we see the international and emerging small cap segments as offering both diversification benefits and a fertile ground for delivering active excess returns.

Exhibit 1: Large Cap versus Small Cap Historical Regional Valuations





Source: AQR, Bloomberg. Chart shows historical cyclically-adjusted price-to-earnings (CAPE) ratios. Valuations are subject to change at any time without notice. Data for the Russell 1000 Index became available in June 1996, for the Russell 2000 Index in December 2000, for the MSCI EAFE Index in April 1998, for the MSCI EAFE Small Cap Index in June 2001, for the MSCI Emerging Index in January 2003, and for the MSCI Emerging Small Cap Index in January 2013.

 $^{^{\}rm 1}$ Reuters: "Investors spy the dawn of a tectonic shift away from US markets," 3/6/2025

The Beta Opportunity

After about 15 years of U.S. exceptionalism, with the U.S. market outperforming international and emerging markets, it is easy to forget that market leadership is usually cyclical, not a permanent feature. Our latest Capital Market Assumptions (Exhibit 2) suggest that local real (inflationadjusted) annual compound rates of return for a horizon of 5 to 10 years are fairly compressed for public equities, especially for U.S. equities. In

contrast, international and emerging markets, particularly in the small cap space, are projected to offer more attractive returns over the medium to long-term horizon. While forming these return forecasts over such horizons comes with a high margin of error, they are intended to assist investors in setting medium-term expectations and can help provide a structured framework for strategic asset allocation.

Exhibit 2: Medium-Term Expected Real Returns for Liquid Asset Classes



Source: AQR; see Alternative Thinking 2025 Issue 1 'Capital Market Assumptions for Major Asset Classes' for further details. Estimates as of December 31, 2024 are local real annual compound rates of return for a horizon of 5 to 10 years. "International developed equities" is cap-weighted average of Euro-5, Japan, U.K., Australia, Canada. "International 10Y govt. bonds" is GDP-weighted average of Germany, Japan, U.K., Australia, Canada. Global 60/40 is 60% Global Equities and 40% Global Bonds. These are intended to emphasize the uncertainty around any point estimates. Not only are the return forecasts uncertain, but also any measures of forecast uncertainty are debatable. Estimates are for illustrative purposes only, are not a guarantee of performance and are subject to change. Not representative of any portfolio that AQR currently manages.

While capital market assumptions typically focus on medium-term (5- to 10-year) expected returns, earnings growth remains a crucial driver of stock performance. Notably, small cap stocks in both emerging and international markets have a forecasted EPS growth that is higher compared to their large cap counterparts. In particular, small

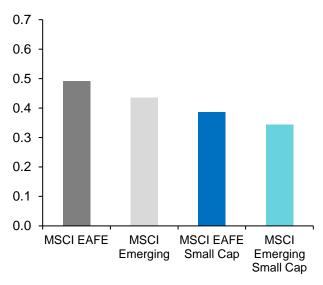
cap stocks in emerging markets may be poised for faster growth, making them attractive opportunities for investors seeking higher returns in exchange for the additional risk typically associated with smaller companies.

Although returns are important, diversification is equally crucial². Global markets, such as the MSCI World Index, have always been highly correlated to U.S. markets, but this relationship has only strengthened over the past decade as U.S. exposure within global indices has increased to more than 70%. As shown in **Exhibit 3**, international and emerging markets offer diversifying exposures, and this is especially true for the small cap universes, which have historically shown a lower correlation to U.S. large cap stocks compared to their large cap counterparts³.

One reason for this increased diversification could be attributed to the source of revenue. Small cap stocks outside the U.S. often derive a larger portion of their revenue from domestic customers, making them less vulnerable to disruptions from recent tariff policies. **Exhibit 4** illustrates the benchmark-weighted percentage of revenue from domestic sales in broad market indices, showing that international small cap and emerging small cap stocks provide greater exposure to domestic demand.

Exhibit 3: Full Period Correlation of Russell 1000 with other Indices

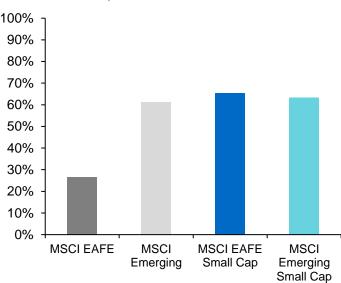
January 1, 1999 - December 31, 2024



Source: AQR, Bloomberg. Full period correlation computed using daily returns. Diversification does not eliminate the risk of experiencing investment losses. Past performance is not a reliable indicator of future performance.

Exhibit 4: Percentage of Revenue from Domestic Sales

As of December 31, 2024



Source: AQR, CapIQ. The chart illustrates benchmark weighted percent of revenue from domestic sales in broad market indices.

² See 'International Diversification Works (Eventually)' and 'International Diversification - Still Not Crazy after All These Years' Diversification does not eliminate the risk of experiencing investment losses.

³ Recent observations show that rolling 6-month correlations have continued to decline, further reinforcing the diversifying potential of international and emerging small cap equities.

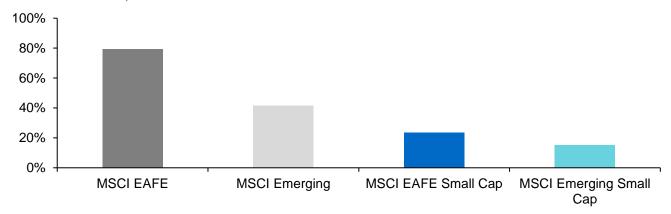
The Alpha Opportunity

When it comes to alpha opportunities, international small cap and emerging small cap may offer added value that is highly competitive and promising. The extensive scope and large number of companies within the small cap universe present a notable advantage for investment managers who have the resources and expertise to effectively explore these segments. The sheer volume of small cap stocks often exceeds the analytical

capabilities of sell-side analysts. Exhibit 5 highlights this discrepancy, showing that international and emerging large cap stocks receive higher coverage than their small cap counterparts. As a result, many small cap stocks remain under-analyzed or overlooked, leading to slower incorporation of fundamental changes into their stock prices. This gap may offer investors opportunities to identify and benefit from relatively untapped alpha.

Exhibit 5: Broker Report Coverage for Int'l and Emerging Large and Small Cap





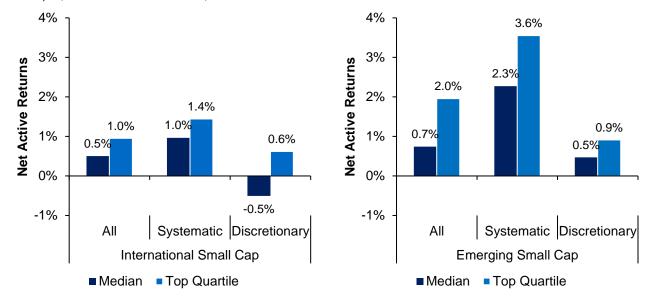
Source: AQR. Based on AQR's proprietary signal and illustrates broker report coverage for constituents in broad market indices. Please read important disclosures in the Disclosures section.

While these inefficiencies may offer skilled investors meaningful opportunities to uncover mispricing and generate alpha, they also tend to be accompanied by higher transaction costs, which can erode returns and contribute to the persistence of inefficiencies by discouraging broader market participation. As a result, the small cap universe is particularly well-suited for a systematic investment approach. Exhibit 6

demonstrates that systematic managers, in particular, have shown an ability to add consistent alpha over their benchmarks in these regions. By identifying and capitalizing on market opportunities that may be overlooked by discretionary managers and maintaining more diversified portfolios that help reduce idiosyncratic risk, they have the ability to achieve higher active returns.

Exhibit 6: International and Emerging Small Cap Active Returns

January 1, 2015 - December 31, 2024



Source: AQR, eVestment. Regional equity universes shown are categories within the eVestment database which are described in the Disclosures. The International Small Cap sample includes 52 managers, 12 of which are Systematic and 31 of which are Discretionary. The Emerging Small Cap sample includes 31 managers, 7 of which are Systematic and 18 of which are Discretionary. Discretionary and Systematic refer to investors in the International and Emerging Small Cap eVestment universes who have reported their primary investment approach as fundamental and quantitative. We remove all managers who do not have complete return series over the trailing 10-year period. Manager active returns are calculated by eVestment relative to manager preferred benchmarks and are reported gross of fees. Gross performance results do not reflect the deduction of investment advisory fees and other expenses, which would reduce an investor's actual return.

Concluding Thoughts

Despite recent market correction, the strong performance of U.S. large cap equities over the past several years has led to lower expected future returns, posing a potential risk to global equity portfolios. Ongoing volatility – including uncertainty stemming from shifting tariff policies – adds another layer of risk for investors. While international and emerging large cap stocks also currently present an attractive option for equity

diversification and may be more familiar to investors, we would encourage investors not to overlook even greater potential opportunities in international and emerging small cap stocks. These smaller market segments may not only offer higher expected market returns but also have the ability to provide significant diversification benefits and potentially rich alpha opportunities.

Disclosures

This document has been provided to you solely for information purposes and does not constitute an offer or solicitation of an offer or any advice or recommendation to purchase any securities or other financial instruments and may not be construed as such. The factual information set forth herein has been obtained or derived from sources believed by the author and AQR Capital Management, LLC ("AQR"), to be reliable, but it is not necessarily all-inclusive and is not guaranteed as to its accuracy and is not to be regarded as a representation or warranty, express or implied, as to the information's accuracy or completeness, nor should the attached information serve as the basis of any investment decision. This document is not to be reproduced or redistributed without the written consent of AQR. The information set forth herein has been provided to you as secondary information and should not be the primary source for any investment or allocation decision.

Past performance is not a reliable indicator of future performance. Diversification does not eliminate the risk of experiencing investment losses.

This document is not research and should not be treated as research. This document does not represent valuation judgments with respect to any financial instrument, issuer, security, or sector that may be described or referenced herein and does not represent a formal or official view of AQR.

The views expressed reflect the current views as of the date hereof, and neither the author nor AQR undertakes to advise you of any changes in the views expressed herein. It should not be assumed that the author or AQR will make investment recommendations in the future that are consistent with the views expressed herein, or use any or all of the techniques or methods of analysis described herein in managing client accounts. AQR and its affiliates may have positions (long or short) or engage in securities transactions that are not consistent with the information and views expressed in this presentation.

The information contained herein is only as current as of the date indicated and may be superseded by subsequent market events or for other reasons. Charts and graphs provided herein are for illustrative purposes only. The information in this presentation has been developed internally and/or obtained from sources believed to be reliable; however, neither AQR nor the author guarantees the accuracy, adequacy, or completeness of such information. Nothing contained herein constitutes investment, legal, tax, or other advice, nor is it to be relied on in making an investment or other decision.

This document is not intended to, and does not relate specifically to any investment strategy or product that AQR offers. It is being provided merely to provide a framework to assist in the implementation of an investor's own analysis and an investor's own view on the topic discussed herein.

Broad-based securities indices are unmanaged and are not subject to fees and expenses typically associated with managed accounts or investment funds. Investments cannot be made directly in an index.

The Russell 1000 Index is a market capitalization-weighted index that represents the highest-ranking 1000 stocks in the Russell 3000 Index.

The Russell 2000 Index is a subset of the Russell 3000® Index which is designed to represent approximately 98% of the investable US equity market. It includes approximately 2,000 of the smallest securities based on a combination of their market cap and current index membership.

The MSCI Emerging Index is a free float-adjusted market capitalization index that is designed to measure equity market performance of emerging markets

The MSCI Emerging Small Cap Index is a free float-adjusted market capitalization weighted index that includes small cap representation across 24 Emerging Markets countries.

The MSCI EAFE Index is a free float-adjusted market capitalization index that is designed to measure the equity market performance of developed markets, excluding the US & Canada.

The MSCI EAFE Small Cap Index is designed to measure the equity market performance of small cap indices across the world, excluding the U.S. and Canada.

eVestment manager universe descriptions: EAFE Small Cap Equity: EAFE Equity products that primarily invest in small capitalization stocks regardless of the style (growth, value, or core) focus. Universe ID: 1152. Date Added: 10/2/2009. Global Emerging Mkts Small Cap Equity: Global Emerging Markets equity products that primarily invest in small capitalization stocks regardless of the style (growth, value, or core) focus. Universe ID: 211174. Date Added: 8/25/2011.

Regional Disclosures

Information for clients in Australia

AQR Capital Management, LLC, is exempt from the requirement to hold an Australian Financial Services License under the Corporations Act 2001, pursuant to ASIC Class Order 03/1100 as continued by ASIC Legislative Instrument 2016/396 (as extended by amendment). AQR is regulated by the Securities and Exchange Commission ("SEC") under United States of America laws and those laws may differ from Australian laws.

Information for clients in Canada

This material is being provided to you by AQR Capital Management, LLC, which provides investment advisory and management services in reliance on exemptions from adviser registration requirements to Canadian residents who qualify as "permitted clients" under applicable Canadian securities laws. No securities commission or similar authority in Canada has reviewed this presentation or has in any way passed upon the merits of any securities referenced in this presentation and any representation to the contrary is an offence.

Information for clients in Middle East

AQR Capital Management (Europe) LLP (DIFC Representative Office) is regulated by the Dubai Financial Services Authority of the Dubai International Financial Centre as a Representative Office (firm reference number: F007651). Its principal place of business is Gate Village 10, Level 3, Unit 4, DIFC, Dubai, UAE.

This marketing communication is distributed on behalf of AQR Capital Management, LLC.

Information for clients in the United Kingdom

This product is based overseas and is not subject to UK sustainable investment labelling and disclosure requirements.

The information set forth herein has been prepared and issued by AQR Capital Management (Europe) LLP, a UK limited liability partnership with its office at 15 Bedford St, Covent Garden, London, WC2E 9HE, which is authorised and regulated by the UK Financial Conduct Authority ("FCA").

Information for clients in the EEA

AQR in the European Economic Area is AQR Capital Management (Germany) GmbH, a German limited liability company (Gesellschaft mit beschränkter Haftung; "GmbH"), with registered offices at Maximilianstrasse 13, 80539 Munich, authorized and regulated by the German Federal Financial Supervisory Authority (Bundesanstalt für Finanzdienstleistungsaufsicht, "BaFin"), with offices at Marie-Curie-Str. 24-28, 60439, Frankfurt am Main und Graurheindorfer Str. 108, 53117 Bonn, to provide the services of investment advice (Anlageberatung) and investment broking (Anlagevermittlung) pursuant to the German Securities Institutions Act (Wertpapierinstitutsgesetz; "WpIG"). The Complaint Handling Procedure for clients and prospective clients of AQR in the European Economic Area can be found here: https://ucits.aqr.com/Legal-and-Regulatory.

Information for clients AQR Capital Management (Asia)

This presentation may not be copied, reproduced, republished, posted, transmitted, disclosed, distributed or disseminated, in whole or in part, in any way without the prior written consent of AQR Capital Management (Asia) Limited (together with its affiliates, "AQR") or as required by applicable law. This presentation and the information contained herein are for educational and informational purposes only and do not constitute and should not be construed as an offering of advisory services or as an invitation, inducement or offer to sell or solicitation of an offer to buy any securities, related financial instruments or financial products in any jurisdiction. Investments described herein will involve significant risk factors which will be set out in the offering documents for such investments and are not described in this presentation. The information in this presentation is general only and you should refer to the final private information memorandum for complete information. To the extent of any conflict between this presentation and the private information memorandum, the private information memorandum shall prevail. The contents of this presentation have not been reviewed by any regulatory authority in Hong Kong. You are advised to exercise caution and if you are in any doubt about any of the contents of this presentation, you should obtain independent professional advice.

AQR Capital Management (Asia) Limited is licensed by the Securities and Futures Commission ("SFC") in the Hong Kong Special Administrative Region of the People's Republic of China ("Hong Kong") pursuant to the Securities and Futures Ordinance (Cap 571) (CE no: BHD676).

AQR Capital Management (Asia) Limited

Unit 2023, 20/F, One IFC, 1 Harbour View Street, Central Hong Kong, Hong Kong

Licensed and regulated by the Securities and Futures Commission of Hong Kong (CE no: BHD676).

Information for clients in APAC

China: This document does not constitute a public offer of any fund which AQR Capital Management, LLC ("AQR") manages, whether by sale or subscription, in the People's Republic of China (the "PRC"). Any fund that this document may relate to is not being offered or sold directly or indirectly in the PRC to or for the benefit of, legal or natural persons of the PRC.

Further, no legal or natural persons of the PRC may directly or indirectly purchase any shares/units of any AQR managed fund without obtaining all prior PRC's governmental approvals that are required, whether statutorily or otherwise. Persons who come into possession of this document are required by the issuer and its representatives to observe these restrictions.

Singapore: This document does not constitute an offer of any fund which AQR Capital Management, LLC ("AQR") manages. Any fund that this document may relate to and any fund related prospectus that this document may relate to has not been registered as a prospectus with the Monetary Authority of Singapore. Accordingly, this document and any other document or material in connection with the offer or sale, or invitation for subscription or purchase, of shares may not be circulated or distributed, nor may the shares be offered or sold, or be made the subject of an invitation for subscription or purchase, whether directly or indirectly, to persons in Singapore other than (i) to an institutional investor pursuant to Section 304 of the Securities and Futures Act, Chapter 289 of Singapore (the "SFA")) or (ii) otherwise pursuant to, and in accordance with the conditions of, any other applicable provision of the SFA.

Korea: Neither AQR Capital Management (Asia) Limited or AQR Capital Management, LLC (collectively "AQR") is making any representation with respect to the eligibility of any recipients of this document to acquire any interest in a related AQR fund under the laws of Korea, including but without limitation the Foreign Exchange Transaction Act and Regulations thereunder.

Any related AQR fund has not been registered under the Financial Investment Services and Capital Markets Act of Korea, and any related fund may not be offered, sold or delivered, or offered or sold to any person for re-offering or resale, directly or indirectly, in Korea or to any resident of Korea except pursuant to applicable laws and regulations of Korea.

Japan: This document does not constitute an offer of any fund which AQR Capital Management, LLC ("AQR") manages. Any fund that this document may relate to has not been and will not be registered pursuant to Article 4, Paragraph 1 of the Financial Instruments and Exchange Law of Japan (Law no. 25 of 1948, as amended) and, accordingly, none of the fund shares nor any interest therein may be offered or sold, directly or indirectly, in Japan or to, or for the benefit, of any Japanese person or to others for re-offering or resale, directly or indirectly, in Japan or to any Japanese person except under circumstances which will result in compliance with all applicable laws, regulations and guidelines promulgated by the relevant Japanese governmental and regulatory authorities and in effect at the relevant time. For this purpose, a "Japanese person" means any person resident in Japan, including any corporation or other entity organised under the laws of Japan.

Request ID: 394575

